



Airbag



Gas generator



Seat belt pretensioner



SRS control unit



Active pedestrian protection system



Gas strut / Preloaded spring



Low-voltage bat-



Diesel Fuel tank



Battery pack, High-voltage



High voltage power cable



High voltage component



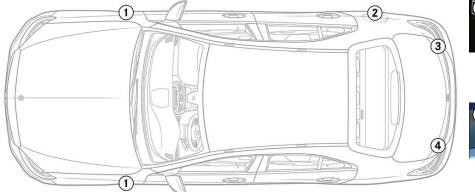
Cable cut

Note: Please see our <u>emergency response guide</u> for more information

Mercedes-Benz C-Class 300 BlueTEC/300 h/300 de Model W205 Sedan, 2014 - 2018



1. Identification / recognition









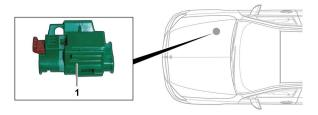


3. Disable direct hazards / safety regulations

Deactivation of the high-voltage system

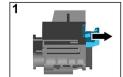
In all other cases, the high-voltage system should be deactivated as follows:

Option 1: High-voltage disconnect













(1) Pull the release

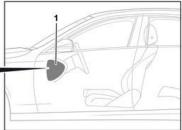
(2) Push the release down

(3) Pull out the switch

Option 2: Alternative high-voltage disconnect

The alternative high-voltage disconnect is located under the cover of the fuse box in the cockpit on the driver's side. It is indicated with a sign.





Remove the cover (1). Cut the cable at the marked point (2).



Disconnecting the 12 V battery

- 1. Remove the cover from the 12-volt battery.
- 2. Disconnect the negative cable of the 12-volt battery at the screw connection and secure it against unintentional contact.

