



Airbag



Gas generator



Seat belt pretensioner



SRS control unit



Gas strut / Preloaded spring



Warning zone



Low-voltage bat-



Battery pack, High-voltage



High voltage power cable



High voltage component



High voltage device that disconnects high voltage

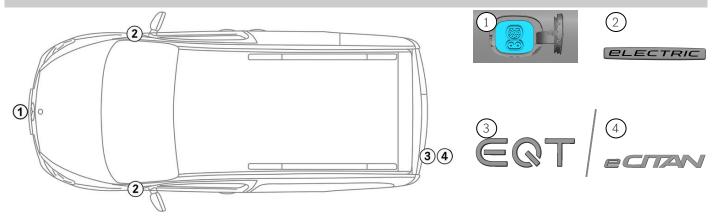
Note: Please see our <u>emergency response guide</u> for more information



# Mercedes-Benz EQT / eCitan Model 420 Tourer, as of 2023



## 1. Identification / recognition



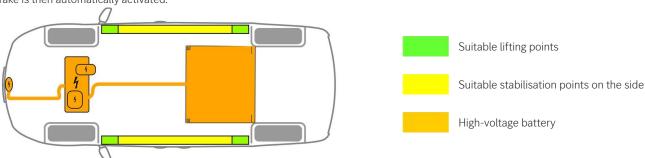
## 2. Immobilisation / stabilisation / lifting

#### Parking brake





Put gear selector (1) into position P. The parking Electric parking brake (1) brake is then automatically activated.





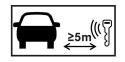
Additional deformation of the door sills and the underbody (e.g. through support with hydraulic equipment) must be avoided during the rescue.

## 3. Disable direct hazards / safety regulations

#### Main Method

## Switch off the ignition:

- 1. Press the START/STOP button without actuating the service brake.
- 2. Keep the electronic vehicle key at a distance of at least  $5\ \mbox{m}.$







The absence of engine noise does not mean that the vehicle is switched off.



A restart is possible until the vehicle is switched off.

#### Deactivation of the high-voltage system



The high-voltage system is automatically switched off in the event of accidents in which the airbags and seat belt pretensioners trigger.







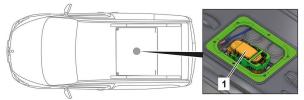


#### Alternative Method

In all other cases, the high-voltage system should be deactivated as follows:



## High-voltage disconnect





Push rear bench seat forward and lift. The high-voltage disconnect device is located in the interior at the top of the high-voltage battery.

- (1) Remove dust cap and cover cap
- (2) Pull the release
- (3) Pull out the switch



In order to ensure that there is no longer any residual voltage in the high-voltage system, wait approx. 20 seconds after switching



The passive safety systems such as airbags and seat belt pretensioners will continue to be supplied with power by the 12-volt electrical system.

#### Access



#### Disconnecting the 12 V battery



- 1. Remove the cover from the 12-volt battery in the engine compartment.
- 2. Disconnect the negative cable of the 12-volt battery at the screw connection and secure it against unintentional contact.




The passive safety systems (airbags and seat belt pretensioners) are deactivated.

#### 4. Access to the occupants

When rescuing the vehicle occupants, the components of the restraint systems (in particular pyrotechnic elements) must be taken into account in accordance with the information on page 1.





2

Steering wheel adjustment

Seat adjustment (mechanical)





# Mercedes-Benz EQT / eCitan Model 420 Tourer, as of 2023



## 5. Stored energy / liquids / gases / solids













All high-voltage cables have orange insulation.

#### 6. In case of fire



Fireman Access behind the second row of seats.

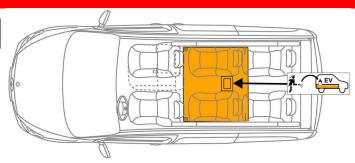






Use large volumes of water (H<sub>2</sub>O) to extinguish a vehicle

Use large volumes of water  $(H_2O)$  to cool the Li-ion battery.





Warning: Battery re-ignition





If coolant is leaking from the high-voltage battery, it may become unstable owing to thermal overload. Check the battery temperature with an IR thermal imager.



#### 7. In case of submersion

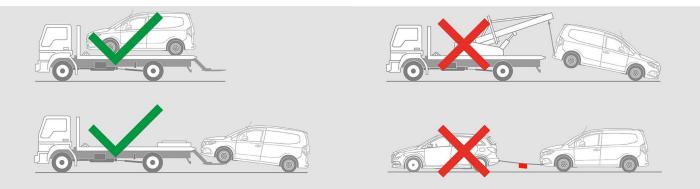
There is no risk of voltage in the bodywork.

After recovery of the vehicle:

- 1. Allow the water to drain out of the interior.
- 2. Commence deactivation of the high-voltage system (see Section 3).

## 8. Towing / transportation / storage

Only transport the vehicle with both axles on a tow truck or car transporter.



Maintain a safe distance from other vehicles.



Warning: Battery re-ignition



## 9. Important additional information

You can find more information in the **Guidelines for car towing services**.



# Mercedes-Benz EQT / eCitan Model 420 Tourer, as of 2023



## 10. Explanation of pictograms used



Electric Vehicle



General warning sign



Warning, Electricity



Flammable



Hazardous to the human health



Corrosives



Acute toxicity



Use water to extinguish the fire



Safety gloves



Face shield



Use thermal Infrared camera



Bonnet



Remove smart key



Special battery access