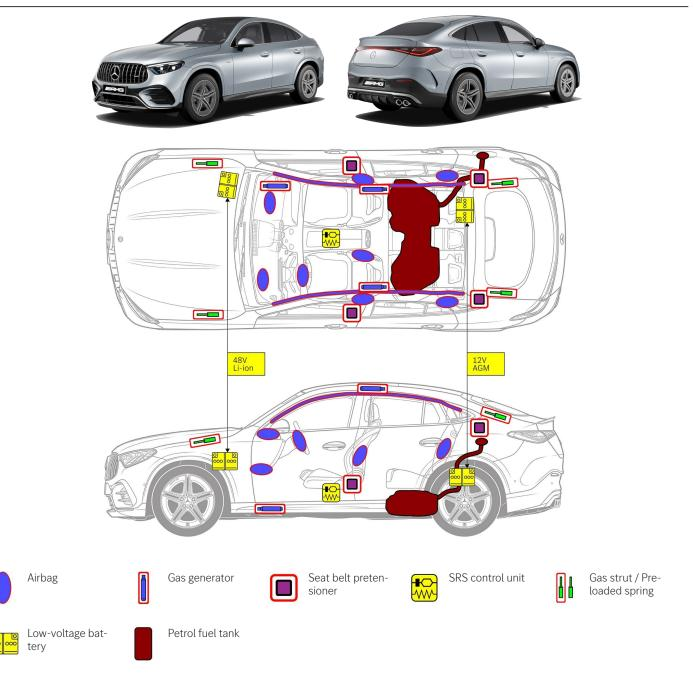


# Mercedes-AMG GLC 43 4MATIC Model C254 Coupé, as of 2024





Note: Please see our <u>emergency response guide</u> for more information



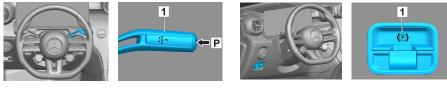
Mercedes-AMG GLC 43 4MATIC Model C254 Coupé, as of 2024





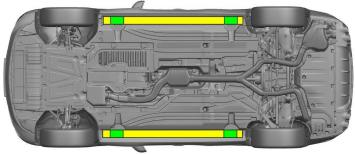
2. Immobilisation / stabilisation / lifting

#### Parking brake



Press the P switch on the gear selector (1). The parking brake is automatically activated.

Electric parking brake (1)





Suitable lifting points

Suitable stabilisation points on the side



Additional deformation of the door sills and the underbody (e.g. through support with hydraulic equipment) must be avoided during the rescue.

### 3. Disable direct hazards / safety regulations

#### Switch off the ignition:

- 1. Press the START/STOP button without actuating the service brake.
- 2. Keep the electronic vehicle key at a distance of at least 5 m.

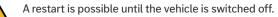






리 8

The absence of engine noise does not mean that the vehicle is switched off.





#### Disconnecting the 48 V battery

1. Remove the cover from the 48-volt battery in the engine compartment.

2. Disconnect the negative cable of the 48-volt battery at the screw connection and secure it against unintentional contact.



## 

7/////=1



Disconnecting the 12 V battery 1. Remove the cover from the 12-volt battery in the boot.

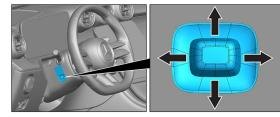
2. Disconnect the negative cable of the 12-volt battery at the screw connection and secure it against unintentional contact.



The passive safety systems (airbags and seat belt pretensioners) are deactivated.

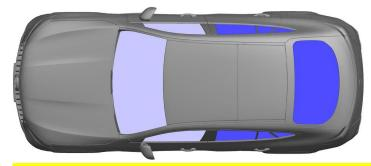
#### 4. Access to the occupants

When rescuing the vehicle occupants, the components of the restraint systems (in particular pyrotechnic elements) must be taken into account in accordance with the information on page 1.

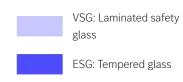





Steering wheel adjustment



Seat adjustment (electric)



5. Stored energy / liquids / gases / solids



Use large volumes of water ( $H_2O$ ) to extinguish a vehicle fire.

## 7. In case of submersion

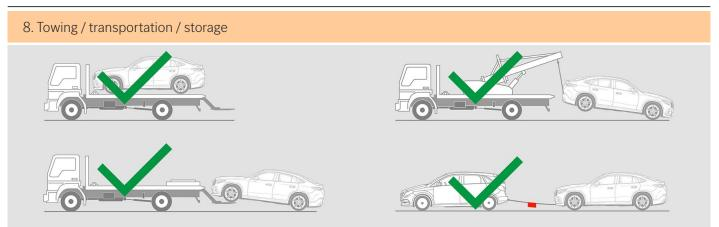
There is no risk of voltage in the bodywork. After recovery of the vehicle:

1. Allow the water to drain out of the interior.

2. Commence deactivation of the 12 V/48 V electrical system (see Section 3).







#### 9. Important additional information

/////=1

You can find more information in the Guidelines for car towing services.

