

Note: Please see our <u>emergency response guide</u> for more information



# Mercedes-Benz CLE 450 4MATIC Model C236 Coupé, as of 2023



## 1. Identification / recognition





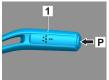
MATIC

**CLE 450** 

### 2. Immobilisation / stabilisation / lifting

#### Parking brake



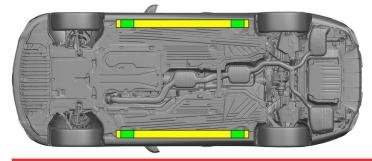






Press the P switch on the gear selector (1). The parking brake is automatically activated.

Electric parking brake (1)





Suitable lifting points



Suitable stabilisation points on the side

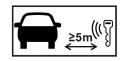


Additional deformation of the door sills and the underbody (e.g. through support with hydraulic equipment) must be avoided during the rescue.

### 3. Disable direct hazards / safety regulations

## Switch off the ignition:

- 1. Press the START/STOP button without actuating the service brake.
- 2. Keep the electronic vehicle key at a distance of at least 5 m.







# Disconnecting the 48 V battery

- 1. Remove the cover from the 48-volt battery in the engine compartment.
- 2. Disconnect the negative cable of the 48-volt battery at the screw connection and secure it against unintentional contact.



#### Disconnecting the 12 V battery

- 1. Remove the cover from the 12-volt battery in the boot.
- 2. Disconnect the negative cable of the 12-volt battery at the screw connection and secure it against unintentional contact.



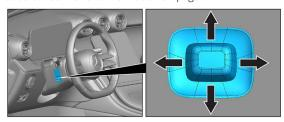
The passive safety systems (airbags and seat belt pretensioners) are deactivated.

# Mercedes-Benz CLE 450 4MATIC Model C236 Coupé, as of 2023



# 4. Access to the occupants

When rescuing the vehicle occupants, the components of the restraint systems (in particular pyrotechnic elements) must be taken into account in accordance with the information on page 1.

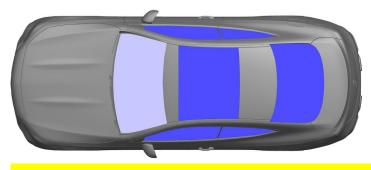








Seat adjustment (electric)







# 5. Stored energy / liquids / gases / solids

<b>(b)</b>			12/48V
			66L
	*		570 ± 10g

### 6. In case of fire







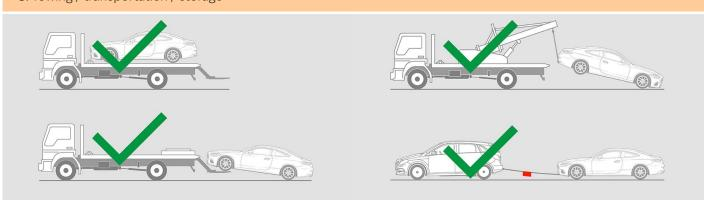
Use large volumes of water ( $H_2O$ ) to extinguish a vehicle fire.

# 7. In case of submersion

There is no risk of voltage in the bodywork. After recovery of the vehicle:

- 1. Allow the water to drain out of the interior.
- 2. Commence deactivation of the 12 V/48 V electrical system (see Section 3).

### 8. Towing / transportation / storage





# Mercedes-Benz CLE 450 4MATIC Model C236 Coupé, as of 2023



## 9. Important additional information

You can find more information in the **Guidelines for car towing services**.

# 10. Explanation of pictograms used



Vehicle on fuel of liquid group 2



General warning sign



Flammable



Hazardous to the human health



Corrosives



Acute toxicity



Explosive



Use water to extinguish the fire



Use dry foam to extinguish the fire



Use wet foam to extinguish the fire



Bonnet



Boot



Remove smart key



Air-conditioning component



Warning; low temperature