

Note: Please see our <u>emergency response guide</u> for more information









٦Å



Disconnecting the 12/48 V battery

1. Remove the cover from the 12/48-volt battery in the boot.

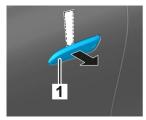
2. Disconnect the negative cable of the 12/48-volt battery at the screw connection and secure it against unintentional contact.



The passive safety systems (airbags and seat belt pretensioners) are deactivated.

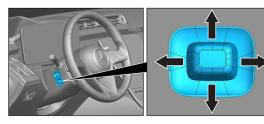
4. Access to the occupants

When rescuing the vehicle occupants, the components of the restraint systems (in particular pyrotechnic elements) must be taken into account in accordance with the information on page 1.





Slide a flat, non-metallic object behind the retracted door handle (1) from Reach behind the door handle (1) from below and pull it out until you feel above and lever it slightly out.

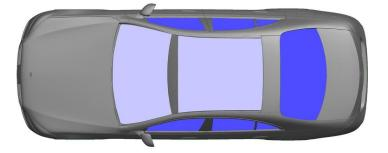


Steering wheel adjustment

resistance, then hold.



Seat adjustment (electric)





5. Stored energy / liquids / gases / solids





Use large volumes of water (H_2O) to extinguish a vehicle fire.

7. In case of submersion

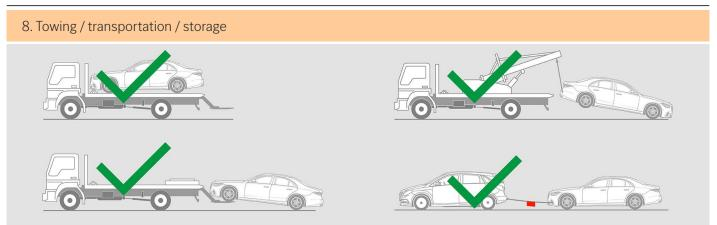
There is no risk of voltage in the bodywork. After recovery of the vehicle:

1. Allow the water to drain out of the interior.

2. Commence deactivation of the 12 V/48 V electrical system (see Section 3).







9. Important additional information

You can find more information in the Guidelines for car towing services.

